

Europe's energy ambitions: Myth or reality?

19 September 2023

09:25 - 10:30 CEST

Salons de l'Hôtel des Arts et Métiers **Paris**

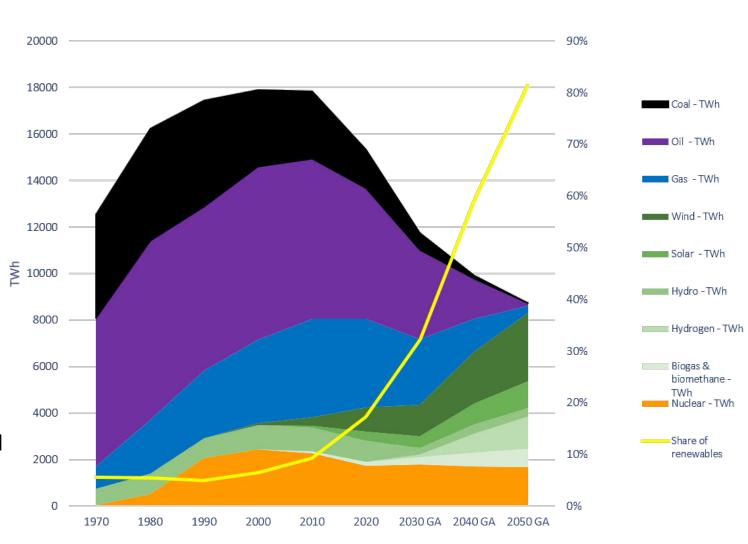


EU Energy System Trannsforms

We have started the easy way

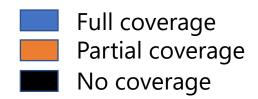


- Primary energy consumption and feedstock at 16000 TWh
- > Energy efficiency 16000 to 9000
- Green and blue solutions
- Renewables to 80%
- We have started in the easy sectors
- Gas as Natural Gas with CCUS (blue) and Green Hydrogen and Biomethane

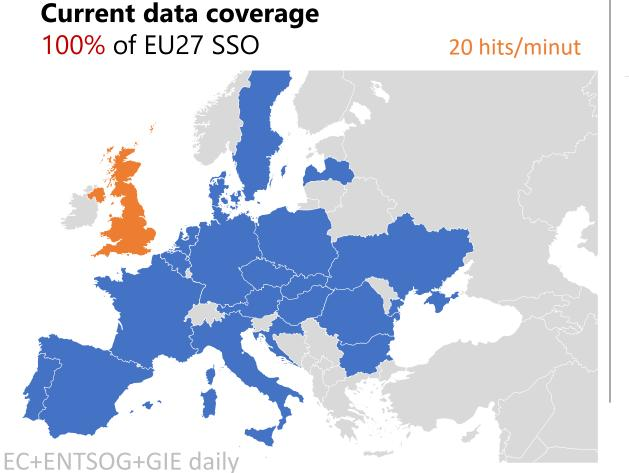


Geographical coverage

AGSI – ALSI Transparency Platforms 3 hits/sec



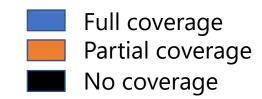




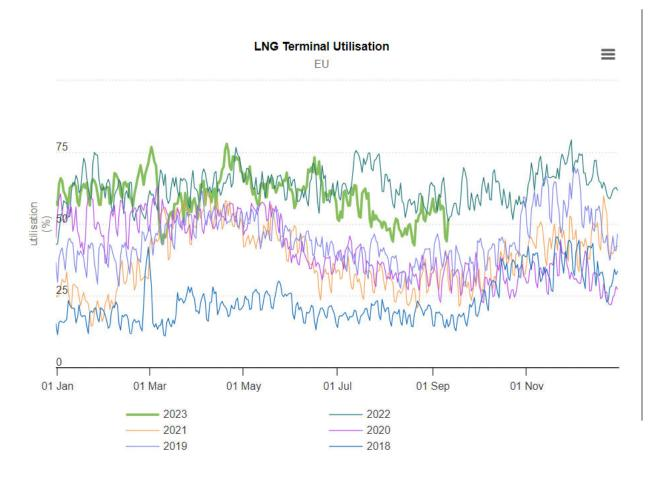


Geographical coverage

AGSI – ALSI Transparency Platforms 3 hits/sec

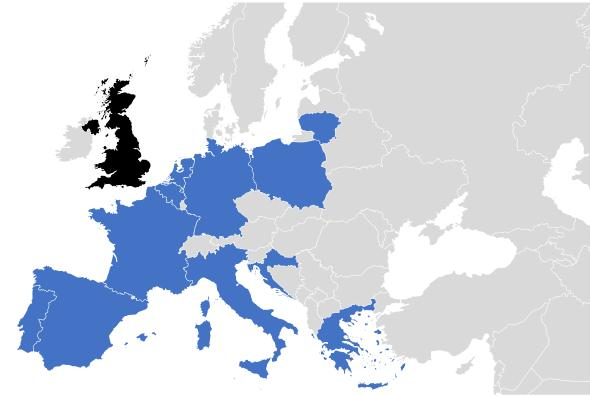








4 hits/minut

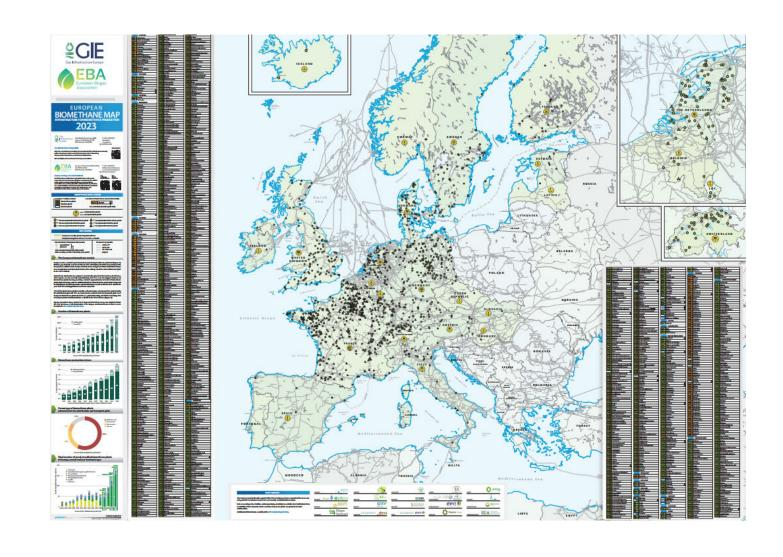


Biomethane

GIE EBA Biomethane map 2023



- ➤ 1322 plants (30% more biomethane plants compared to 2021 edition)
- More facilities under construction following REpowerEU
- > Around 5 BCM toward 35 by 2030
- > Available at GIE website



Interactive Hydrogen Map

Request from European Commission





Introduction

Key Numbers

Interactive Map

Disclaimer

Contact

Hydrogen Project Information Form

- > From EHB to Operation
- Backbone and Clusters via Corridors
- Current status
 - > 500 projects
 - > 300 TSO/DSO
 - > 50 Storages
 - > 20 Terminals
 - > 120 demand/production
- Find it here: https://www.h2inframap.eu/

